

# A CAR BUILT FOR DRIVERS

The Civic 5 Door epitomises our innovative spirit and quest for technical excellence.

The result is a car created with a unique personality and sporty soul, a car that is exciting to drive, refined, comfortable and sophisticated. Above all it's a car built around one vital component. You.

EXTERIOR DESIGN 03-04

CIVIC SPORT LINE 05-06

PERFORMANCE 07-08

FLEXIBLE SPACE **09-10** 

TECHNOLOGY 11-14

**SAFETY 15-16** 

MODEL LINE-UP 17-26

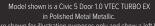
UPHOLSTERY 27-28

**COLOURS 29-30** 

ACCESSORIES 31-40

SPECIFICATION 41-46

**NEW DIRECTION 47-48** 





## FEEL PART OF IT

Undeniably distinctive, unmistakably sleek and sporty, the Civic's contemporary design is a unique blend of dramatic sculptural lines and smooth athletic curves. A car designed to grab attention and, fundamentally, a car designed to be driven.

With its ergonomic driving position and dual pinion steering system, the Civic provides excellent feedback and control, giving you an engaging driving experience. The suspension has been configured for dynamic handling and features an independent Multi-Link system on the rear and a MacPherson strut set-up at the front.

We've also created a new lightweight frame using high tensile materials that save vital kilos and give the Civic greater body rigidity. All this technology has been engineered to work together to produce what we believe is our most advanced and sporty Civic ever.






## THE CIVIC SPORT LINE

From its purposeful, muscular stance, the Civic Sport Line looks just as powerful and assertive in the car park as it does on the road. The aerodynamically honed body kit and dramatic spoiler add to its stunning aesthetics.

The sporty experience continues inside with exciting features including aluminium pedals, fabric seats with red stitching and a leather steering wheel. All designed to make your heart beat a little faster, on any journey.

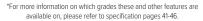
For more information on which grades these and other features are available on, please refer to specification pages 41-46.





# OUR NEW GENERATION ENGINES

We have created a range of engines to give our latest Civic the sporty performance to match its advanced looks. You can choose between two refined turbocharged petrol engines: a powerful 182PS 1.5 VTEC TURBO or an efficient 126PS 1.0 TURBO VTEC, with a choice between a precise 6 speed manual, or a responsive 7 speed CVT automatic\*.









## CLASS LEADING SPACE

We wanted to design a car for the real world, a car that is one of the most spacious in its class and is flexible enough to take all that life throws at it. The Civic has many thoughtful features like a wide tailgate opening to make loading and unloading easier, versatile 60:40 split folding rear seats and a clever retractable and reversible tonneau cover that can be operated with one hand.









## HIGH QUALITY AND HI-TECH

From your supportive, contoured seats you will see why the Civic has one of the most spacious cabins in its class, with a wide, sweeping dashboard, simple driver-friendly layout and great all-round visibility.

You are surrounded by comfort and quality with soft touch materials and premium details. We have also included lots of helpful technology like our clever 7" Honda CONNECT touch-screen infotainment system\*, dual-zone climate control, heated front seats and an electronic parking brake, to make every journey that little bit more enjoyable.

\*For more information on which grades these and other features are available on, please refer to specification pages 41-46.

Model shown is a Civic 5 Door 1.0 VTEC TURBO EX in Polished Metal Metallic. Images are shown for illustration purposes only and show a left hand drive vehicle. In the UK, the Civic 5 Door will be a right hand drive vehicle.

## KEEPING YOU CONNECTED

The Civic incorporates the 7" Honda CONNECT\* in-car audio and information system with DAB digital radio, Apple CarPlay and Android Auto.™ The pre-installed, internet based Aha™ audio player also lets you connect to your favourite music, podcasts and news services.



The 7"Honda CONNECT keeps you in touch with all the things you love in life, like your music and your friends, all within one central touch-screen display.



# Ready to Navigate One of the state of the s

## APPLE CarPlay AND ANDROID AUTO™

You can seamlessly integrate your Android phone or iPhone to the touchscreen display, allowing you to make calls, listen to music and send and receive messages.

#### SATELLITE NAVIGATION

Integrated Garmin satellite navigation will make it easy to find your way and thanks to TMC (traffic message channel) updates, you'll always be on the best route.






#### MULTI-ANGLE REAR VIEW CAMERA

Engage reverse and the rear view camera automatically comes to life on the 7" display screen with a choice of wide angle views and a top down view.

#### DAB DIGITAL RADIO

Enjoy digital quality sound and a broader range of stations, clearly displayed.

Connectivity for Aha" app (including internet radio) and for internet browsing is through WiFi tethering or mobile WiFi router. Data usage and roaming charges may result from using applications on Honda CONNECT. We recommend you check your mobile phone subscribed package. Internet browsing function can only be used when the car is stationary. Only iPhone 5 or newer with iOS 8.4 or later are compatible with Apple CarPlay. Apple CarPlay features, applications and services may not be available in all areas and are subject to change. To use Android Auto" you need to download the Android Auto" app from Google Play" to your smartphone. Only Android 5.0 (Lollipop) or later versions are compatible with Android Auto" availability is subject to change and may vary based on geographical location.





<sup>\*</sup>For more information on which grades these and other features are available on, please refer to specification pages 41-46.



## PUTTING YOUR SAFETY FIRST

Honda SENSING is one of the most advanced suites of safety technologies available, designed to keep you and your passengers safer.

#### **Collision Mitigation Braking System**

If there is a possibility of a collision with a vehicle or a pedestrian this feature will alert you to the danger as well as reducing your speed to help minimise the severity of any impact.

### Lane Departure Warning

If the car moves out of its lane without you activating the indicator, then alerts will flash and sound, to help bring your attention to correcting the lane drift.

#### **Road Departure Mitigation**

A windscreen mounted camera detects whether the car is veering off the road and uses the Electric Power Steering to apply subtle corrections to keep your vehicle in its lane. In certain conditions, it can also apply braking force.

## Lane Keeping Assist System

Helps keep you in the middle of your lane, providing a less stressful driving experience by reducing the need for steering correction movements and driving effort on the motorway.

## Traffic Sign Recognition System

The Traffic Sign Recognition System identifies traffic signs and relays this information to you via a visual display. Two signs can be displayed at any one time.

#### **Intelligent Speed Limiter**

Cleverly combines the existing adjustable speed limiter function with the Traffic Sign Recognition System to automatically set the speed limit to that which the Traffic Sign Recognition System detects.

### intelligent - Adaptive Cruise Control

This feature detects if a vehicle driving in an adjacent lane intends to cut in front of you and adjusts the speed of your Civic in advance. It also helps you maintain the distance between you and the car in front, so you don't have to change your speed.

## Adaptive Cruise Control with Low-Speed Following\*

This function maintains a set cruising speed and following distance relative to the vehicle in front of you. If the detected vehicle comes to a stop, the function will decelerate and stop your vehicle without you having to keep your foot on the brake. Once the car in front starts moving again simply tap the accelerator to resume the operation.



\*Low-Speed Following only available on versions equipped with CVT / automatic transmission.

For more information on which grades these and other features are available on, please refer to specification pages 41-46.





## SE

- ◆ 16" Alloy Wheels
- ◆ ABS (Anti-Lock Braking System)
- ◆ Deflation Warning System
- ◆ Collision Mitigation Braking System
- ◆ Forward Collision Warning
- ◆ Lane Departure Warning
- ◆ Lane Keeping Assist System
- ◆ Intelligent Speed Limiter
- ◆ Intelligent Adaptive Cruise Control
- ◆ Road Departure Mitigation
- ◆ Traffic Sign Recognition System
- ♦ Vehicle Stability Assist
- ♦ Hill Start Assist
- ◆ Motion Adaptive EPS
- ◆ Electric Power Steering with Variable Gear Ratio
- ◆ Electronic Parking Brake with Brake Hold
- ◆ Idle Stop
- ◆ ECON Mode
- ◆ Power Windows Front and Rear
- ◆ Tilt and Telescopic Steering Wheel
- ◆ Fabric Interior

#### 1.0 VTEC TURBO

6-Speed Manual Transmission

- ♦ Meter Blue Illumination
- ♦ Black Grille
- ◆ Chrome Window Garnish Surround
- ◆ Parking Sensors Front and Rear
- ♦ Dusk Sensing Auto Lights
- ◆ LED Headlights
- ◆ LED Daytime Running Lights
- ◆ Security Alarm System
- Super Locking
- ◆ Remote Central Locking With 2 Jack Knife Keys
- ◆ Climate Controlled Auto Air Conditioning
- ◆ Electrically Adjustable Heated Door Mirrors
- ◆ Passenger Seat Back Pocket
- ◆ DAB Radio 5" Monitor Audio (AM/FM)
- ♦ 8 Speakers
- ◆ Front Accessory Socket
- ◆ Steering Wheel Remote Audio Controls
- Bluetooth™ Hands Free Telephone (HFT)\*
- ◆ Tonneau Cover



\*Please ask your dealer for a list of compatible Bluetooth\* phones, pairing procedures and special feature compatibilities. For full specification on this grade, please refer to pages 41-46.







## SR

In addition to the features available on the SE grade, the features on the SR grade include:

- ♦ 17" Alloy Wheels Shark Grey
- Leather Shift Knob
- ◆ Leather Steering Wheel
- ◆ LED Front Fog Lights
- ◆ Low Speed Following<sup>△</sup>
- ◆ Paddle Shift<sup>△</sup>
- Alloy Pedals
- ◆ Climate Control Dual Zone Auto Air Conditioning
- ◆ Rain Sensing Auto Wipers
- ◆ Ultrasonic Sensor
- ◆ Electrically Retractable Door Mirrors (Key Fob Operation)

#### 1.0 VTEC TURBO

6-Speed Manual Transmission 7-Speed Automatic Transmission (CVT)

- ◆ 2 X USB Jack/HDMI Jack<sup>†</sup>
- ◆ Rear Accessory Socket
- ◆ Rear Parking Camera
- ♦ Body Coloured Door Mirrors with Integrated Indicator
- Privacy Glass











## EX

#### 1.0 VTEC TURBO

6-Speed Manual Transmission 7-Speed Automatic Transmission (CVT)

In addition to the features available on the SR grade, the features on the EX grade include:

- ♦ Blind Spot Information, incl. Cross Traffic Monitor
- ◆ Adaptive Damper System (Front and Rear)
- ◆ Smart Entry and Start
- ♦ Leather Interior
- ◆ Auto Dim Rear View Mirror
- ◆ Driver seat electric adjustment (8-way)
- ◆ Passenger Seat Power Lumbar Adjust
- ♦ Driver's Seat Back Pocket
- ◆ Front and Rear Heated Seats
- ♦ Premium Audio 11 Speakers
- ◆ Panoramic Glass Roof (Opening)
- ◆ Wireless Charging
- ◆ Headlight Washers

For full specification on this grade, please refer to pages 41-46.









## EX SPORT LINE

1.0 VTEC TURBO

6-Speed Manual Transmission 7-Speed Automatic Transmission (CVT)

In addition to the features available on the EX grade, the features on the EX Sport Line grade include:

- ♦ 17" Alloy Wheels Black
- ♦ Meter Red Illumination
- ◆ Leather Interior with Red Stitching
- ◆ Leather Steering Wheel with Red Stitching
- ◆ Leather Shift Knob with Red Stitching
- ◆ Exterior Sport Garnish (Front/Rear/Side Sill)
- ◆ Rear Diffuser
- ◆ Piano Black Window Garnish Surround
- ◆ Sport Spoiler

For full specification on this grade, please refer to pages 41-46.













## **SPORT**

- ♦ 17" Alloy Wheels Black
- ◆ Meter Red Illumination
- ◆ Exterior Sport Garnish (Front/Rear/Side Sills)
- ◆ Central Dual Exhaust with Finisher
- ◆ Fabric Interior
- ◆ Leather Steering Wheel
- ◆ Leather Shift Knob
- ◆ Alloy Pedals
- ♦ Vehicle Stability Assist
- ◆ Deflation Warning System
- ◆ Collision Mitigation Braking System
- ◆ Forward Collision Warning
- ◆ Lane Departure Warning
- ◆ Lane Keep Assist System
- ◆ Intelligent Speed Limiter
- ◆ Intelligent Adaptive Cruise Control
- ◆ Road Departure Mitigation
- ◆ Traffic Sign Recognition System
- ♦ Low Speed Following<sup>△</sup>
- ◆ Paddle Shift<sup>△</sup>

#### 1.5 VTEC TURBO

6-Speed Manual Transmission 7-Speed Automatic Transmission (CVT)

- ◆ Climate Control Dual Zone Auto Air Conditioning
- ◆ Rain Sensing Auto Wipers
- ◆ Rear Parking Camera
- ◆ Front and Rear Parking Sensors
- ◆ Honda CONNECT with Garmin Navigation (7" Touchscreen, AM/FM/DAB, Apple Carplay / Android Auto™, Internet Radio, Aha™ App Integration, Internet Browsing)\*
- ◆ 2 X USB Jack/HDMI Jack<sup>†</sup>
- ♦ 8 Speakers
- ◆ Steering Wheel Remote Audio Controls
- ◆ Bluetooth™ Hands Free Telephone (HFT)\*\*
- ◆ Body Coloured Door Mirrors with Integrated Indicator
- Privacy Glass
- ♦ Headlight Washers
- ◆ LED Daytime Running Lights
- ◆ LED Front Fog Lights



△Only available with a CVT automatic transmission.

 $^{t}$ Always use the recommended USB flash memory device. Some USB memory devices may not work in this audio unit.

"Connectivity for Aha" app (including internet radio) and for internet browsing is through WiFi tethering or mobile WiFi. Data usage and roaming charges may result from using applications on Honda CONNECT. We recommend you check your mobile phone subscribed package. Internet browsing function can only be used when the car is stationary. Only iPhone 5 or newer with 10S 8.4 or later are compatible with Apple CarPlay. To use Android Auto", you need to download the Android Auto" app from Google Play" to your smartphone. Only Android 5.0 (Lollipop) or later versions are compatible with Android Auto". Apple CarPlay is a trademark of Apple Inc., registered in the U.S. and other countries.

\*\*Please ask your dealer for a list of compatible Bluetooth" phones, pairing procedures and special feature compatibilities. For full specification on this grade, please refer to pages 41-46.








## INTERIOR UPHOLSTERY

Whatever colour Civic you choose our fabric upholstery options complement it perfectly.

	BLACK LEATHER WITH RED STITCHING	BLACK LEATHER	BLACK FABRIC
SE			•
SR			•
EX		•	
EX SPORT LINE	•		
SPORT			<b>*</b>





#### RALLYE RED

## LIVE LIFE IN COLOUR

We've created a range of colours to match your style, each one has been uniquely chosen to reflect the Civic's bold and beautiful lines.





CRYSTAL BLACK PEARL

PLATINUM WHITE PEARL





## PERSONALISATION

Honda genuine accessories have been designed and built to the same exacting standards as every Honda. So they are durable and guaranteed to fit.

All you need to do is choose what's right for you.






#### **BRONZE LINE**

Express your individuality with the distinctive and bold Bronze Line.

Pack includes: Front Skirt, Side Skirts, Rear Diffuser, Mirror Caps and Front and Rear Bumper Decorations - all in Infinite Bronze.

These items are also available as single options.







## **RED LINE**

Emphasise the natural sporty style of your car with the Red Line. **Pack includes:** Front Skirt, Side Skirts, Rear Diffuser, Mirror Caps and
Front and Rear Bumper Decorations - all in Rallye Red.

These items are also available as single options.

## **BLACK LINE**

Express your individuality with the distinctive and bold Black Line.

Pack includes: Front Skirt, Side Skirts, Rear Diffuser, Mirror Caps and
Front and Rear Bumper Decorations - all in Berlina Black.

These items are also available as single options.

Images include optional 18" CI1801 alloy wheels.





## 18" CI1805 BRONZE LINE ALLOY WHEEL

Diamond cut A-surface with matte clearcoat and Infinite Bronze windows, machined look centre cap and a shiny chrome H-mark. It also features a machined ring behind the spokes, which accentuates the size and depth of the wheels.



### 18" CI1806 RED LINE ALLOY WHEEL

Diamond cut A-surface with shiny clearcoat, Gunpowder Black windows and red ring. Black gradient centre cap and a shiny chrome H-mark. It also features a machined ring behind the spokes, which accentuates the size and depth of the wheels.



#### **WINDOW DECORATIONS**

Enhance the sporty style of your Civic with these black Window Decorations.

## **TECHNOLOGY**

Keeping you connected and your passengers entertained.



### **TABLET HOLDER**

Fits any tablet from 7" to 11.6." It has a neat tiltable feature so it can be adjusted to the best viewing position.

## WIRELESS PHONE CHARGER

The Honda Wireless Charger Kit ensures your compatible smartphone never runs out of power. Simply place your smartphone on the integrated charging mat for effortless charging without the hassle of wires.





### CARGO ROOM PROTECTOR

Tough, waterproof, anti-slip and washable; this Cargo Room Protector prevents dirt and liquids from damaging your boot carpet and rear seat back.

# PROTECTION & SAFETY

A range of accessories designed to protect your Civic.







#### PREMIUM PACK

The Premium Pack is a package of accessories that are tough, durable and stylishly designed to protect your Civic from scrapes and scratches. **Pack includes**: Door Step Garnishes, Boot Step Protector, Front and Rear Mud Guards and Elegance Floor Carpets. Premium Pack items are also available as individual accessories.

## **TOURING**

Tow bars, dog guards, roof boxes and boot mats, everything you need to get the most out of life and the most out of your Civic.







#### CARGO PACK

Protect your Civic from mud, scrapes and scratches whilst keeping things organised and secure. **Pack includes:** Boot Tray with Dividers, Lipped Rubber Mats and protective Boot Sill Decorations.

Cargo Pack items are also available as individual accessories.



#### THULE BICYCLE CARRIER - EASYFOLD

This Easyfold Bicycle Carrier does exactly that, it folds easily to help with carrying and storage. It carries two bicycles, it's easy to install, has a tilting function for easy boot access and an anti-theft locking system for security.



#### **ROOF BOX**

Make the most of the space inside your Civic by putting luggage in this stylish and lockable Thule Roof Box.

Available in: 410L, 400L and 320L capacity.



#### **DETACHABLE TOW BAR**

With a Honda Tow Bar you can tow a caravan or trailer with ease. Detachable when not required, with a towing capacity of 1400kg and 75kg vertical load\*.

Also available as fixed.



#### **DETACHABLE TOW BAR - SPORT LINE**

With this Detachable Tow Bar, you can tow your caravan or trailer with ease and remove it when not in use. With a towing capacity of 1200kg and 75kg vertical load\*.





Add to your driving experience and make life a little more comfortable.





#### **ILLUMINATION PACK**

The Illumination Pack uses a combination of subtle blue lights to give an ambient atmosphere to the inside of the car. Pack includes: Blue Front Ambient Footlight, Illuminated Door Step Garnishes and Blue Lining Illuminations. These items are also available as individual accessories.

A Red Illumination Pack is also available on the Sport Grade.



HONDA CHILDSEATS

Honda Genuine Childseats offer superior protection for your child from birth to 12 years, with two installation options - ISOFix or 3-point seatbelt.



**ELEGANCE FLOOR MATS** 

These elegant and comfortable fitted carpets, have black nubuck binding for durability and a stylish woven Civic emblem. **Set includes:** Front and Rear Mats.

	SE	SR	EX	EX SPORT LINE	SPORT
Engine	1.0 VTEC TURBO Manual	1.0 VTEC TURBO Manual / CVT	1.0 VTEC TURBO Manual / CVT	1.0 VTEC TURBO Manual / CVT	1.5 VTEC TURBO Manual / CVT
Engine Type	Petrol	Petrol	Petrol	Petrol	Petrol
Displacement (cc)	998	998	998	998	1498
Valve Train	4 Valves	4 Valves	4 Valves	4 Valves	4 Valves
Emission Standard	Euro 6	Euro 6	Euro 6	Euro 6	Euro 6
Fuel Required	Unleaded (95)	Unleaded (95)	Unleaded (95)	Unleaded (95)	Unleaded (95)
Performance					
Engine Maximum Power (kW @ rpm)	93@5,500	93@5,500	93@5,500	93@5,500	134@5,500 / 134@6,000
Engine Maximum Power (PS @ rpm)	126@5,500	126@5,500	126@5,500	126@5,500	182@5,500 / 182@6,000
Engine Maximum Torque (Nm @ rpm)	200@2,250	200@2,250 / 180@1,700-4,500	200@2,250 / 180@1,700-4,500	200@2,250 / 180@1,700-4,500	240@1,900-5,000 / 220@1,700-5,500
0 - 62 mph (Seconds)	10.8	10.9 / 10.7	11.2 / 10.9	11.2 / 10.9	8.2 / 8.3
Interior Noise Level (dB)	64	64.5	64.5	64.5	64.5
Fuel Economy & Emissions - Worldwide Harmonised Light Vehicle Test Procedure (WLTP)†					
Low - FC (I/100km)	7.5	7.5 / 7.7	7.7 / 7.9	7.7 / 7.9	8.1 / 9.6
Medium - FC (I/100km)	5.8	5.9 / 6.2	6.1 / 6.5	6.1 / 6.5	5.9 / 6.3
High - FC (I/100km)	5.1	5.2 / 5.6	5.4 / 5.9	5.4 / 5.9	5.2 / 5.6
Extra High - FC (I/100km)	6.1	6.3 / 7.0	6.5 / 7.1	6.4 / 7.1	6.1 / 6.6
Combined - FC (I/100km)	5.9	6.1 / 6.5	6.2 / 6.7	6.2 / 6.7	6.1 / 6.6
Low - FC (mpg)	37.7	37.7 / 36.7	36.7 / 35.8	36.7 / 35.8	34.9 / 29.4
Medium - FC (mpg)	48.7	47.9 / 45.6	46.3 / 43.5	46.3 / 43.5	47.9 / 44.8
High - FC (mpg)	55.4	54.3 / 50.4	52.3 / 47.9	52.3 / 47.9	54.3 / 50.4
Extra High - FC (mpg)	46.3	44.8 / 40.4	43.5 / 39.8	44.1 / 39.8	46.3 / 42.8
Combined - FC (mpg)	47.9	46.3 / 43.5	45.6 / 42.2	45.6 / 42.2	46.3 / 42.8
Combined CO <sub>2</sub> (g/km)	134	137 / 147	140 / 152	140 / 152	137 / 150
Dimensions					
Overall Length (mm)	4518	4518	4518	4518	4518
Overall Width (mm)	1799	1799	1799	1799	1799
Overall Width including Door Mirror (mm)	2076	2076	2076	2076	2076
Overall Height - Unladen (mm)	1434	1434	1434	1434	1434
Wheelbase (mm)	2697	2697	2697	2697	2697
Tread Front (mm)	1547	1537	1537	1537	1537
Tread Rear (mm)	1576	1565	1565	1565	1565
Ground Clearance - with Driver (mm)	129	129	129	129	129
Max. Seating Capacity (persons)	5	5	5	5	5
Steering Wheel Lock to Lock (Wheel Turns)	2.14	2.22	2.22	2.22	2.22
Capacity					
Boot Capacity (Litres, VDA Method)	478	478	478	478	420
Boot Capacity - Rear Seat Down, Load to Window (Litres, VDA Method)	828	828	828	828	770
Fuel Tank (litres)	46.9	46.9	46.9	46.9	46.9
Weight*					
Kerb Weight (kg)	1281-1362	1281-1362 / 1289-1371	1281-1362 / 1289-1371	1281-1362 / 1289-1371	1308-1362 / 1341-1396
Maximum Permissible Weight (kg)	1775	1775	1775	1775	1760 / 1790
Payload (kg)	416-427	416-427 / 419-491	416-427 / 419-491	416-427 / 419-491	403-453 / 401-450
Maximum Permissible Axle Weight - Front and Rear (kg)	940/855	940/855 / 950/845	940/855 / 950/845	940/855 / 950/845	945/865 / 980/865
Maximum Towing Weight Braked (kg)	1200	1200 / 800	1200 / 800	1200 / 800	N/A
Maximum Towing Weight Unbraked (kg)	500	500	500	500	N/A

	SE	SR	EX	EX SPORT LINE	SPORT
Safety	1.0 VTEC TURBO Manual	1.0 VTEC TURBO Manual / CVT	1.0 VTEC TURBO Manual / CVT	1.0 VTEC TURBO Manual / CVT	1.5 VTEC TURBO Manual / CVT
Driver i-SRS Airbag (Dual Stage Inflation)	•	<b>+</b>	•	•	•
Passenger SRS Airbag with Cut Off Switch	•	•	•	•	•
Side Airbags (Front)	•	•	•	•	•
Side Curtain Airbags (Front and Rear)	•	•	•	•	•
Whiplash Lessening Front Headrests	•	•	•	•	•
ABS (Anti-Lock Braking System)	•	•	•	•	•
Electronic Brakeforce Distribution (EBD)	•		•	•	•
Brake Assist (BA)	•	•		· · · · · · · · · · · · · · · · · · ·	•
Vehicle Stability Assist (VSA)	•	<u> </u>		· · · · · · · · · · · · · · · · · · ·	•
	•	•	•	•	•
Hill Start Assist (HSA)	•	•	· •	•	•
Front Seat Belts with 2 Stage Emergency Locking Retractor (ELR)	•	+	•	•	•
Rear Seat Belts with Emergency Locking Retractor (ELR)	•	•	•	•	•
ISOFix Points (Outer Rear Seats)	•	+	•	•	•
Emergency Stop Signal	•	<b>+</b>	•	•	•
Deflation Warning System (DWS)	•	<b>+</b>	•	<b>*</b>	•
Collision Mitigation Braking System	•	<b>+</b>	•	<b>+</b>	•
Forward Collision Warning	•	<b>+</b>	•	<b>*</b>	•
Lane Keep Assist System	•	<b>•</b>	•	•	•
Lane Departure Warning	•	•	•	•	•
Road Departure Mitigation	•	•	•	•	•
Intelligent Speed Limiter	•	•	•	•	•
Adaptive Cruise Control / Intelligent Adaptive Cruise Control	•	•	•	•	•
Traffic Sign Recognition System	•	•	•	•	•
Low Speed Following	-	- / <b>♦</b>	-/•	-/ <b>♦</b>	-/◆
Blind Spot Information incl. Cross Traffic Monitor		-	•	•	-
Security					
Immobiliser System	•	•	•	•	•
Security Alarm System	•	•		•	•
Ultrasonic Sensor	_	•	· ·	•	· · · · · · · · · · · · · · · · · · ·
Super Locking	•	•	· ·	•	·
Selectable Door Unlock	•	•	•	<u> </u>	•
Remote Central Locking	•	•		-	•
with 2 Jack Knife Keys				•	
Smart Entry and Start Tonneau Cover	•	<u>-</u>	•	*	•
	*	<b>V</b>	· •	•	<b>*</b>
Interior Trim					
Fabric Interior	•	+	-	-	•
Leather Interior	•	*	•	-	-
Leather Interior with Red Stitching		-		•	-
Leather Steering Wheel	-	+	•	-	•
Leather Steering Wheel with Red Stitching	-	-	-	+	-
Leather Shift Knob	-	<b>♦</b> / -	<b>*</b> / -	-	<b>•</b> / -
Leather Shift Knob with Red Stitching	-	-	-	<b>*</b> / -	-
Alloy Pedals	-	•	•	•	•

#### ♦ Standard - Not available

 $<sup>^* \</sup>text{Maximum towing weights are based on a 12\% gradient and are tested in accordance with EU Regulations}.$ 

<sup>&#</sup>x27;Fuel consumption figures, sourced from EU regulated laboratory test results, are provided for comparison purposes and may not reflect real-life driving experience. The Honda Civic has been subjected to the new WLTP CO<sub>2</sub> and fuel consumption testing cycle in accordance with Commission Regulation (EU) 2017/1151. WLTP figures better reflect the actual performance of the vehicle when driven on the road. During the transition phase between NEDC (the former testing regime) and WLTP, NEDC values for CO<sub>2</sub> and fuel consumption will remain available in accordance with Commission Regulation (EU) 2017/1153.

	SE	SR	EX	EX	SPORT
	JL .	JII	LA	SPORT LINE	31 OK1
	1.0	1.0	1.0	1.0	1.5
Function & Technology	VTEC TURBO Manual	VTEC TURBO Manual / CVT			
ECON Mode	•	•	•	•	•
Shift Indicator Light (SIL)	•	•	•	•	•
Electric Power Steering with Variable Ratio	•	•	•	•	•
Motion Adaptive Electric Power Steering	•	•	•	•	•
Electronic Parking Brake with Automatic Brake Hold	+	+	•	•	•
Idle Stop	<b>+</b>	•	•	•	-
Paddle Shift	-	-/◆	-/ •	-/ •	-/ •
Adaptive Damper System (Front and Rear)	-	-	•	•	-
Comfort & Convenience					
Climate Control Auto Air Conditioning	•	-	-	-	-
Climate Control Dual Auto Air Conditioning	-	•	•	•	•
Rain Sensing Auto Wipers	-	+	•	•	•
Auto Dim Rear View Mirror	-	-	•	•	-
Rear Parking Camera	-	•	•	•	•
Parking Sensors (Front and Rear)	•	•	•	•	•
Front and Rear Electric Windows	•	•	•	•	•
Tilt and Telescopic Steering Wheel	•	•	•	•	•
Electric Adjustable and Heated Door Mirrors	•	•	•	•	•
Electrically Retractable Door Mirrors	-	•	•	•	•
Remote Retractable Door Mirrors (Key Fob Operation)	-	•	•	•	•
Sunvisor Vanity Mirrors with Illumination	•	•	•	•	•
Accessory Socket (Front)	•	•	•	•	•
Accessory Socket (Rear)	-	+	•	•	•
Boot Cargo Hook x4	<b>+</b>	•	•	•	•
Driver Seat Manual Height Adjust	•	•	•	•	•
Driver Seat Power Lumbar Adjust	-	•	•	•	•
Centre Console with Sliding Armrest and Storage Compartment	•	•	•	•	•
Rear Seat Armrest with Cupholder	-	•	•	•	•
Driver Seat Back Pocket	-	-	•	•	-
Passenger Seat Back Pocket	•	•	•	•	•
Front Heated Seats	-	-	•	•	-
Rear Heated Seats	-	-	•	•	-
Rear Seat 60/40 Fold Down	•	•	•	•	•
Driver Information Interface with Colour Display	•	•	•	•	•
Interior Lights					
Meter Blue Illumination	•	•	•	-	-
Meter Red Illumination	-	-	-	•	•
Map Light (Front)	•	•	•	•	•
Ambient Roof Light	-	•	•	•	•
Boot Light	•	•	•	•	•
Glove Box Light	-	•	•	•	•
Courtesy Light (Front and Rear)	+	+	•	•	•

	SE	SR	EX	EX SPORT LINE	SPORT
Audio & Communications	1.0 VTEC TURBO Manual	1.0 VTEC TURBO Manual / CVT	1.0 VTEC TURBO Manual / CVT	1.0 VTEC TURBO Manual / CVT	1.5 VTEC TURBO Manual / CVT
5" Monitor Audio (AM/FM/DAB) x1 USB Port <sup>△</sup>	<b>+</b>	-	-	-	-
Honda CONNECT with Garmin Navigation (7" Touchscreen, AM/FM/DAB Digital Radio, Apple CarPlay / Android Auto", Internet Radio, Aha" App Integration, Internet Browsing)*, x2 USB Port + HDMI Jack <sup>a</sup>	-	•	•	•	•
Wireless Charging	-	-	•	<b>*</b>	-
8 Speakers	•	•	-	-	•
Premium Audio - 11 Speakers	-	-	•	<b>*</b>	-
Steering Wheel Remote Audio Controls	•	<b>+</b>	•	•	•
Bluetooth™ Hands Free Telephone (HFT)	<b>+</b>	+	•	•	•
Exterior					
Shark Fin Antenna	•	+	•	•	•
Body Colour Door Handle	•	<b>+</b>	<b>*</b>	•	•
Body Coloured Door Mirrors	<b>+</b>	-	-	-	-
Body Coloured Door Mirrors with Integrated Indicator	-	•	•	•	•
Panoramic Glass Roof (Opening)	-	-	•	•	-
Exterior Sport Garnish (Front / Rear / Side Sill)	-	-	-	•	•
Spoiler	•	+	•	-	•
Sport Spoiler	-	-	-	+	-
Rear Diffuser	-	-	-	•	-
Centre Dual Exhaust with Finisher	-	-	-	-	•
Black Grille	<b>+</b>	+	•	•	•
Chrome Window Garnish Surround	•	+	•	-	-
Piano Black Window Garnish Surround	-	-	-	•	•
Privacy Glass	-	+	•	•	•
Exterior Lights					
LED Headlights	<b>+</b>	+	•	•	•
LED Front Fog Lights	-	+	•	•	•
LED Daytime Running Lights	•	•	•	•	•
Highbeam Support System	•	•	•	•	•
Dusk Sensing Auto Lights	•	+	•	•	•
Headlight Washers	-	-	•	•	•
High Mount Brake Light  Headlight Auto On/Off Timer	•	•	•	•	•
(Coming Home/Leaving Home Function)	+	+	•	•	•
Wheels					
16" Alloy Wheels	•		-	-	-
17" Alloy Wheels Shark Grey	-	•	•	-	-
17" Alloy Wheels Black	-	-	-	•	•
Tyres 215/55 R16	+	-	-	-	-
Tyres 235/45 R17	-	+	•	•	•
Tyre Repair Kit	•	•	•	•	•

#### ♦ Standard - Not available

Apple CarPlay is a trademark of Apple Inc., registered in the U.S. and other countries.

<sup>&</sup>lt;sup>a</sup>A USB flash drive of 256 MB or higher is recommended and some devices may not be compatible.

<sup>\*</sup>Connectivity for Aha" app (including internet radio) and for internet browsing is through Wifi tethering or Mobile Wifi Router. Data usage and roaming charges may result from using applications on Honda CONNECT.

We recommend you check your mobile phone subscribed package. Internet browsing function can only be used when the car is stationary. Only iPhone 5 or newer versions with iOS 8.4 or later are compatible with Apple CarPlay. Apple CarPlay features, applications and services may not be available in all areas and are subject to change. To use Android Auto", you need to download the Android Auto" app from Google Play to your smartphone. Only Android 5.0 (lollipop) or later version are compatible with Android Auto". Android Auto" availability is subject to change and may vary based on geographical location.

Optional Pack	Available Grades	MPG	I/100km	G/KM		
Bronze Line	SE, SR, EX	41.5 - 47.1	6.8 - 6.0	154 - 135		
18" CR1802 Single Alloys (order x4)	Available on all grades	39.2 - 42.2	7.2 - 6.7	163 - 151		
Black Line	SE, SR, EX	41.5 - 47.1	6.8 - 6.0	154 - 135		
Red Line	SE, SR, EX	41.5 - 47.1	6.8 - 6.0	154 - 135		
Detachable Tow Bar w/ 13 pin Trailer Harness	SE, SR, EX	41.5 - 47.1	6.8 - 6.0	154 - 135		
Premium Pack	All Grades	42.2 - 47.9	6.7 - 5.9	152 - 134		
Bronze Line & Premium Pack	SE, SR, EX	41.5 - 47.1	6.8 - 6.0	154 - 135		
Black Line & Premium Pack	SE, SR, EX	41.5 - 47.1	6.8 - 6.0	154 - 135		
Red Line & Premium Pack	SE, SR, EX	41.5 - 47.1	6.8 - 6.0	154 - 135		
Detachable Tow Bar w/ 13 pin Trailer Harness & Premium Pack	SE, SR, EX	41.5 - 47.1	6.8 - 6.0	155 - 136		
lumination Pack - Sport (Red)	All grades	42.2 - 47.9	6.7 - 5.9	152 - 134		
llumination Pack (Blue)	All grades	42.2 - 47.9	6.7 - 5.9	152 - 134		
ronze Line & Illumination Pack - Sport	SE, SR, EX	41.5 - 47.1	6.8 - 6.0	154 - 135		
Black Line & Illumination Pack - Sport	SE, SR, EX	41.5 - 47.1	6.8 - 6.0	154 - 135		
ed Line & Illumination Pack - Sport	SE, SR, EX	41.5 - 47.1	6.8 - 6.0	154 - 135		
Detachable Tow Bar w/ 13 pin Trailer Harness & Illumination Pack - Sport	SE, SR, EX	41.5 - 47.1	6.8 - 6.0	155 - 136		
ronze Line & Illumination Pack	SE, SR, EX	41.5 - 47.1	6.8 - 6.0	154 - 135		
lack Line & Illumination Pack	SE, SR, EX	41.5 - 47.1	6.8 - 6.0	154 - 135		
led Line & Illumination Pack	SE, SR, EX	41.5 - 47.1	6.8 - 6.0	154 - 135		
Detachable Tow Bar w/ 13 pin Trailer Harness & Illumination Pack	SE, SR, EX	41.5 - 47.1	6.8 - 6.0	155 - 136		
11806 Complete Wheels	All grades except S, SE	41.5 - 46.3	6.8 - 6.1	154 - 138		
11804 Complete Wheels	All grades except S, SE	41.5 - 46.3	6.8 - 6.1	153 - 138		
11805 Complete Wheels	All grades except S, SE	41.5 - 46.3	6.8 - 6.1	154 - 138		
I1801 Complete Wheels	All grades except S, SE	41.5 - 46.3	6.8 - 6.1	154 - 138		
I1803 Complete Wheels	All grades except S, SE	41.5 - 46.3	6.8 - 6.1	153 - 138		
11806 Complete Wheels & Premium Pack	All grades except S, SE	41.5 - 46.3	6.8 - 6.1	154 - 138		
11804 Complete Wheels & Premium Pack	All grades except S, SE	41.5 - 46.3	6.8 - 6.1	153 - 138		
		41.5 - 46.3	6.8 - 6.1	154 - 138		
11805 Complete Wheels & Premium Pack	All grades except S, SE					
11801 Complete Wheels & Premium Pack	All grades except S, SE	41.5 - 46.3	6.8 - 6.1	154 - 138		
I1803 Complete Wheels & Premium Pack	All grades except S, SE	41.5 - 46.3	6.8 - 6.1	153 - 138		
I1806 Complete Wheels & Illumination Pack - Sport	All grades except S, SE	41.5 - 46.3	6.8 - 6.1	154 - 138		
I1804 Complete Wheels & Illumination Pack - Sport	All grades except S, SE	41.5 - 46.3	6.8 - 6.1	153 - 138		
:1805 Complete Wheels & Illumination Pack - Sport	All grades except S, SE	41.5 - 46.3	6.8 - 6.1	154 - 138		
21801 Complete Wheels & Illumination Pack - Sport	All grades except S, SE	42.8 - 46.3	6.6 - 6.1	148 - 138		
11803 Complete Wheels & Illumination Pack - Sport	All grades except S, SE	43.5 - 46.3	6.5 - 6.1	148 - 138		
11806 Complete Wheels & Illumination Pack	All grades except S, SE	42.8 - 46.3	6.6 - 6.1	148 - 138		
I1804 Complete Wheels & Illumination Pack	All grades except S, SE	43.5 - 46.3	6.5 - 6.1	148 - 138		
i1801 Complete Wheels & Illumination Pack	All grades except S, SE	42.8 - 46.3	6.6 - 6.1	148 - 138		
11803 Complete Wheels & Illumination Pack	All grades except S, SE	43.5 - 46.3	6.5 - 6.1	148 - 138		
lack Leather for SR & Sport grade	SR & Sport grade	43.5 - 46.3	6.5 - 6.1	148 - 138		
rown Leather for SR & Sport grade	SR & Sport grade	43.5 - 46.3	6.5 - 6.1	148 - 138		
ed Leather for SR & Sport grade	SR & Sport grade	43.5 - 46.3	6.5 - 6.1	148 - 138		
ronze Line & CI1806 Complete Wheels	SR, EX	42.8 - 45.6	6.6 - 6.2	150 - 140		
ronze Line & CI1804 Complete Wheels	SR, EX	42.8 - 45.6	6.6 - 6.2	149 - 139		
ronze Line & CI1804 Complete Wheels	SR, EX	42.8 - 45.6	6.6 - 6.2	149 - 139		
ronze Line & Cl1801 Complete Wheels	SR, EX	42.8 - 45.6	6.6 - 6.2	150 - 140		
ronze Line & Cl1803 Complete Wheels	SR, EX	42.8 - 45.6	6.6 - 6.2	149 - 139		
Bronze Line & Black Leather	SR	42.8 - 46.3	6.6 - 6.1	149 - 139		
Bronze Line & Brown Leather	SR	42.8 - 46.3	6.6 - 6.1	149 - 139		



ptional Pack	Available Grades	MPG	I/100km	G/KM
ronze Line & Red Leather	SR	42.8 - 46.3	6.6 - 6.1	149 - 139
ack Line & C1806 Complete Wheels	SR, EX	42.8 - 45.6	6.6 - 6.2	150 - 140
ack Line & C1804 Complete Wheels	SR, EX	42.8 - 45.6	6.6 - 6.2	149 - 139
ack Line & C1805 Complete Wheels	SR, EX	42.8 - 45.6	6.6 - 6.2	150 - 140
ack Line & C11801 Complete Wheels	SR, EX	42.8 - 45.6	6.6 - 6.2	150 - 140
ack Line & C11803 Complete Wheels	SR, EX	42.8 - 45.6	6.6 - 6.2	149 - 139
ack Line & Black Leather	SR	42.8 - 46.3	6.6 - 6.1	149 - 139
ack Line & Brown Leather	SR	42.8 - 46.3	6.6 - 6.1	149 - 139
ack Line & Red Leather	SR	42.8 - 46.3	6.6 - 6.1	149 - 139
ed Line & CI1806 Complete Wheels	SR, EX	42.8 - 45.6	6.6 - 6.2	150 - 140
ed Line & C11804 Complete Wheels	SR, EX	42.8 - 45.6	6.6 - 6.2	149 - 139
ed Line & CI1805 Complete Wheels	SR, EX	42.8 - 45.6	6.6 - 6.2	150 - 140
ed Line & Cl1801 Complete Wheels	SR, EX	42.8 - 45.6	6.6 - 6.2	150 - 140
ed Line & C11803 Complete Wheels	SR, EX	42.8 - 45.6	6.6 - 6.2	149 - 139
ed Line & Black Leather	SR	42.8 - 46.3	6.6 - 6.1	149 - 139
ed Line & Brown Leather	SR	42.8 - 46.3	6.6 - 6.1	149 - 139
ed Line & Red Leather	SR	42.8 - 46.3	6.6 - 6.1	149 - 139
etachable Tow Bar w/ 13 pin Trailer Harness & CI1806 Complete Wheels	SR, EX	42.8 - 45.6	6.6 - 6.2	150 - 140
etachable Tow Bar w/ 13 pin Trailer Harness & Cl1804 Complete Wheels	SR, EX	42.8 - 45.6	6.6 - 6.2	150 - 140
etachable Tow Bar w/ 13 pin Trailer Harness & CI1805 Complete Wheels	SR, EX	42.8 - 45.6	6.6 - 6.2	150 - 140
etachable Tow Bar w/ 13 pin Trailer Harness & CI1801 Complete Wheels	SR, EX	42.8 - 45.6	6.6 - 6.2	150 - 140
etachable Tow Bar w/ 13 pin Trailer Harness & CI1803 Complete Wheels	SR, EX	42.8 - 45.6	6.6 - 6.2	150 - 140
etachable Tow Bar w/ 13 pin Trailer Harness & Black Leather	SR	42.8 - 45.6	6.6 - 6.2	150 - 139
etachable Tow Bar w/ 13 pin Trailer Harness & Brown Leather	SR	42.8 - 45.6	6.6 - 6.2	150 - 139
etachable Tow Bar w/ 13 pin Trailer Harness & Red Leather	SR	42.8 - 45.6	6.6 - 6.2	150 - 139
1806 Complete Wheels & Black Leather	SR & Sport grade	42.8 - 46.3	6.6 - 6.1	149 - 139
1806 Complete Wheels & Brown Leather	SR & Sport grade	42.8 - 46.3	6.6 - 6.1	149 - 139
1806 Complete Wheels & Red Leather	SR & Sport grade	42.8 - 46.3	6.6 - 6.1	149 - 139
1804 Complete Wheels & Black Leather	SR & Sport grade	42.8 - 46.3	6.6 - 6.1	148 - 138
1804 Complete Wheels & Brown Leather	SR & Sport grade	42.8 - 46.3	6.6 - 6.1	148 - 138
1804 Complete Wheels & Red Leather	SR & Sport grade	42.8 - 46.3	6.6 - 6.1	148 - 138
1805 Complete Wheels & Black Leather	SR & Sport grade	42.8 - 46.3	6.6 - 6.1	149 - 139
1805 Complete Wheels & Brown Leather	SR & Sport grade	42.8 - 46.3	6.6 - 6.1	149 - 139
1805 Complete Wheels & Red Leather	SR & Sport grade	42.8 - 46.3	6.6 - 6.1	149 - 139
1801 Complete Wheels & Black Leather	SR & Sport grade	42.8 - 46.3	6.6 - 6.1	149 - 139
1801 Complete Wheels & Red Leather	SR & Sport grade	42.8 - 46.3	6.6 - 6.1	149 - 139
1801 Complete Wheels & Brown Leather	SR & Sport grade	42.8 - 46.3	6.6 - 6.1	149 - 139
1803 Complete Wheels & Black Leather	SR & Sport grade	42.8 - 46.3	6.6 - 6.1	148 - 138
1803 Complete Wheels & Brown Leather	SR & Sport grade	42.8 - 46.3	6.6 - 6.1	148 - 138
1803 Complete Wheels & Red Leather	SR & Sport grade	42.8 - 46.3	6.6 - 6.1	148 - 138
ack Leather & Illumination Pack - Sport	SR & Sport grade	43.5 - 46.3	6.5 - 6.1	148 - 138
rown Leather & Illumination Pack - Sport	SR & Sport grade	43.5 - 46.3	6.5 - 6.1	148 - 138
ed Leather & Illumination Pack - Sport	SR & Sport grade	43.5 - 46.3	6.5 - 6.1	148 - 138
ack Leather & Illumination Pack	SR & Sport grade	43.5 - 46.3	6.5 - 6.1	148 - 138
rown Leather & Illumination Pack	SR & Sport grade	43.5 - 46.3	6.5 - 6.1	148 - 138
ed Leather for & Illumination Pack	SR & Sport grade	43.5 - 46.3	6.5 - 6.1	148 - 138
ack Leather & Premium Pack	SR & Sport grade	43.5 - 46.3	6.5 - 6.1	148 - 138
and account of Fremilan Fuer	on a sport grade	13.3 - 40.3	0.5 * 0.1	170 - 130
rown Leather & Premium Pack	SR & Sport grade	43.5 - 46.3	6.5 - 6.1	148 - 138





## A NEW DIRECTION

At Honda we are always looking for ways to do things better. It is our insatiable engineers' curiosity that made us hybrid pioneers and as our next step we have committed to make all our mainstream models electrified by 2022; ensuring higher economy, lower emissions and a cleaner environment for everyone. Welcome to the next generation.

Why not join us?







These specification details do not apply to any particular product which is supplied or offered for sale. The manufacturers reserve the right to vary their specifications, including colours, with or without notice and at such times in such manner as they think fit. Major as well as minor changes may be involved. Every effort, however, is made to ensure the accuracy of the particulars contained in this brochure. This publication shall not constitute in any circumstances whatsoever an offer by the Company to any person. All sales are made by the Distributor or Dealer concerned subject to and with the benefit of the standard Conditions of Sale and Warranty given by the Distributor or Dealer, copies of which may be obtained from them on request. This publicity material applies to the UK only Trade Descriptions Act (1968). Whilst efforts are made to ensure specification accuracy, brochures are prepared and printed several months in advance of distribution and consequently cannot always immediately reflect either changes in specification or in some isolated cases the provision of a particular feature. Customers are always advised to discuss specification details with the supplying Dealer especially if your model selection is dependent upon one of the features advertised.

Honda (UK) - Cars Cain Road, Bracknell, Berkshire, RG12 1HL. Honda Contact Centre - Telephone: 0845 200 8000 www.honda.co.uk A division of Honda Motor Europe Ltd. No. 857969 Registered in England and Wales Part No: CAR-CIVIC5DOOR 0221 Issue Date: 02/21.

